## Timers Star Delta Timer Type DAC51

#### **Product Description**

Star-delta control relay with two adjustable time ranges: Star function (0.1 to 600 s) and star to delta function (50 to 130 ms).

Type Selection

Mounting

For DIN-rail

Housing 17.5 mm wide suitable for DIN-rail mounting. Fits in M36 cover.

Housing

Mini-D

#### • Time range (Star): 0.1 to 600 s

- Time range (Star to Delta): 50 to 130 ms
- Knob selection of star time range
- Knob adjustable time setting
- Automatic start
- Repeatability: ≤ 0.2%
- Output: 5 A SPDT relay with neutral centre position
- · For mounting on DIN-rail in accordance with DIN/EN 50 022
- 17.5 mm Din-rail housing (DIN 43880)
- LED indication for relay status and power supply ON

#### Ordering key



Supply: 24 to 240 VAC/DC

DAC 51 C M24

#### **Time Specifications**

Output

SPDT relay

with neutral centre position

Time ranges (star) Knob selectable	0.1 to 1 s 1 to 10 s 6 to 60 s 60 to 600s
Star to delta delay	50 to 130 ms
Neutral centre position	between star and delta
	position
Setting accuracy	≤ 5%
Repeatability	≤ 0.2%
Time variation	
Within rated power supply	≤ 0.05%
Within ambient temperature	≤0.2%
Reset	
Time and relay	Power supply interruption ≥ 200 ms

### **Supply Specifications**


Power supply Rated operational voltage through terminals A1 and A2 M24:	Overvoltage cat. III (IEC 60664, IEC 60038) 24 to 240 VAC/DC +10% -15%, 45 to 65 Hz
Voltage interruption	≤ 10 ms

#### **Output Specifications**

Output	SPDT relay with neutral centre position
Rated insulation voltage	250 VAC (RMS)
Contact Ratings (AgSnO <sub>2</sub> ) Resistive loads AC 1 DC 12 Small inductive loads AC 15 DC 13	μ 5 A @ 250 VAC 5 A @ 24 VDC 2.5 A @ 250 VAC 2.5 A @ 24 VDC
Mechanical life	$\geq$ 30 x 10 <sup>6</sup> operations
Electrical life	$\geq$ 10 <sup>5</sup> operations (at 5 A, 250 V, cos $\varphi$ = 1)
Operating frequency	< 7200 operations/h
Dielectric strength Dielectric voltage Rated impulse withstand voltage	2 kVAC (RMS) 4 kV (1.2/50µs)

Rated operational power AC Supply DC Supply	5 VA 1.5 W

# DAC 51 C M24





#### **General Specifications**

Power ON delay	≤ 100 ms
Power OFF delay	≤ 100 ms
Indication for	
Power supply ON	LED, green
Output relays ON	LED, yellow (flashing when timing)
Environment	(EN 60529)
Degree of protection	IP 20
Pollution degree	3 (IEC 60664)
Operating temperature	-20 to 60 °C, R.H. < 95%
Storage temperature	-30 to 80 °C, R.H. < 95%
Housing dimensions	17.5 x 81 x 67.2 mm
Weight	85 g
Screw terminals	
Tightening torque	Max 0.5 Nm according to IEC EN 60947
Approval	UL, CSA
CE Marking	Yes
EMC	Electromagnetic Compatibility
Immunity	According to EN 61000-6-2
Emission	According to EN 61000-6-3
Timer Specifications	According to EN 61812-1

## Time Setting

Upper knob: Setting of star time range Lower knob: Star to delta time setting (50 to 130 ms)

#### Centre knob: Star time setting on

Star time setting on relative scale: 1 to 10 with respect to the chosen range.

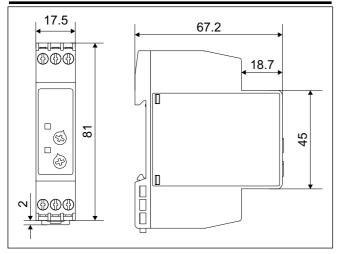
## Mode of Operation

The output relay is normally in the neutral centre position. When the power supply is applied, the relay switches to star position (pin 16) and the star period starts.

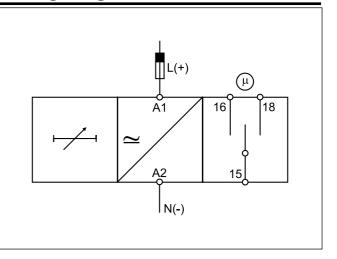
At the end of the set time period, the relay returns to the neutral centre position and the set delay between star and delta position starts. At the end of the star to delta delay (adjustable from 50 to 130 ms), the relay switches in delta position (pin 18) and does not release until the power supply is interrupted for at least 200 ms.

If the power supply is interrupted for more than 200 ms before the star time period has expired, the relay does not operate and the time circuit is set to zero. The relay is ready for a new time period

## Dimensions



## Wiring Diagram



## **Operation Diagram**

